U KANDSCAPE AND SCAPE AND

Statistics and comments from the UK landscaping industry for the period of December 2022

PRO LANDSCAPER

Presented by Pro Landscaper Magazine

Contents

- 3 Please Note
- 4 Headlines
- 5-9 Overall Statistics
- 10 Regional Statistics
- 11 Scotland and the North
- 12 The South

Please Note

All statistics are based on those surveyed and compare December 2022 to December 2021, with the exception of confidence; confidence is compared at the time of survey to the same time last year.

- Each pie chart represents the percentage of respondents that answered with that option.
- Each bar chart represents the percentage change compared to last year.
- Categories absent from bar charts had no data to show. If there is a category and no bar, the average change was 0%.

- SN = Scotland and the North
- M =the Midlands
- S =the South
- DL = Domestic landscaping
- CL = Commercial landscaping
- D&B = Design and build
- GD = Garden design
- N = Nurseries

Headline Statistics

- Confidence has increased for 29%
- For 63% of respondents staffing remained the same
- 22% of respondents reported an increased in projects
- Conversion has risen for 31%
- Confidence nationally has increased for 17%
- Enquires have risen for 50%

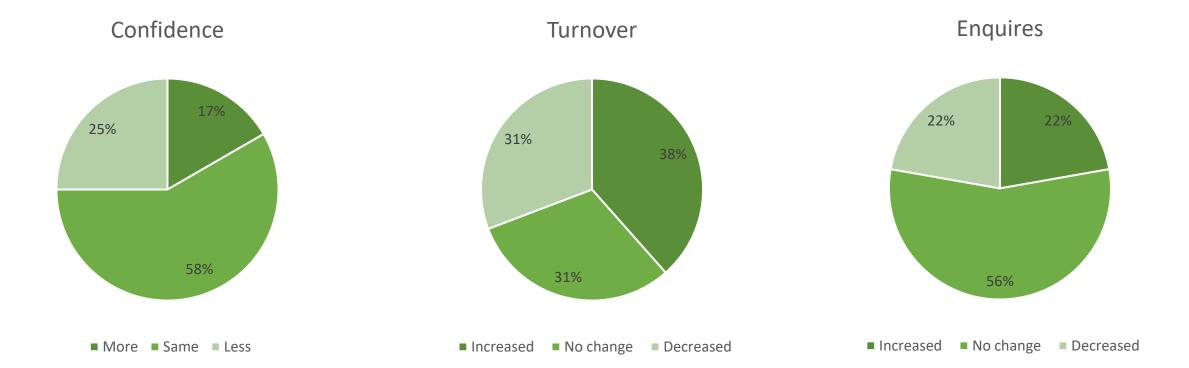


Overall statistics, December 2022

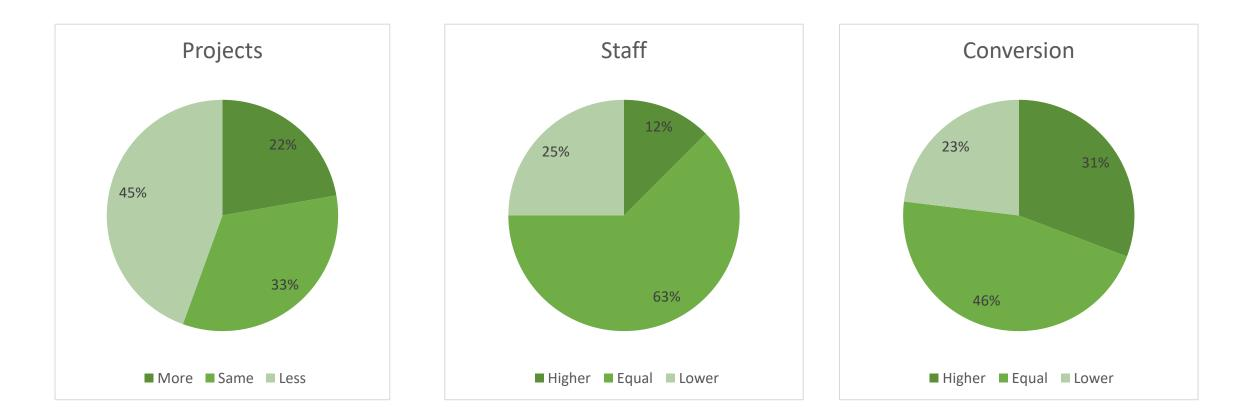
Presented by Pro Landscaper Magazine

PRO LANDSCAPER

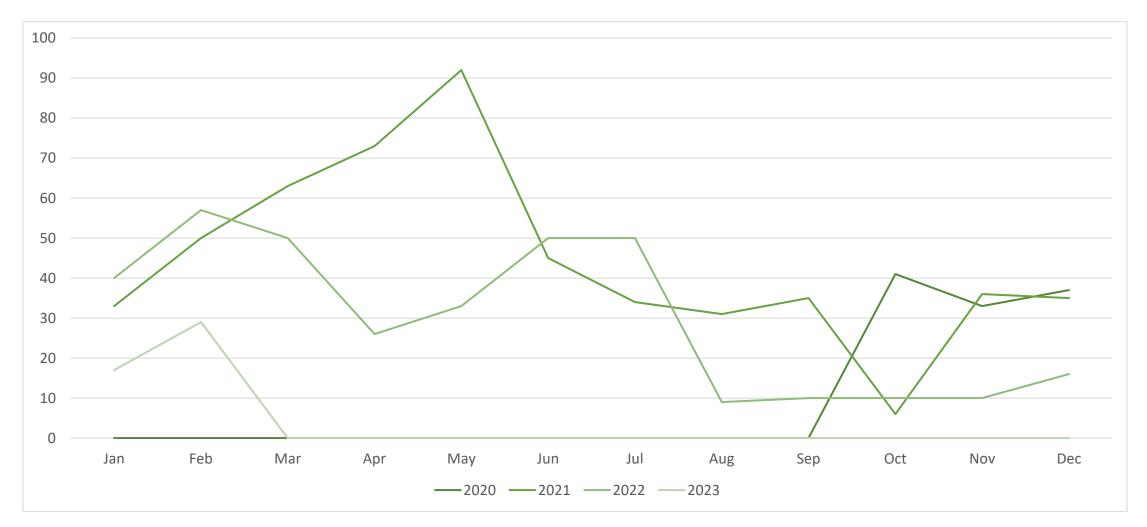
Overall



Overall



Percentage of respondents more confident than last month



Comments

- "Poised for Spring new interest and projects"
- "Europe does not seem at all concerned that UK Economy is potentially going to cause problems."
- "Trying to find quality staff is impossible. Staff threatening to leave companies in order to just seek wage rises which are unsustainable."

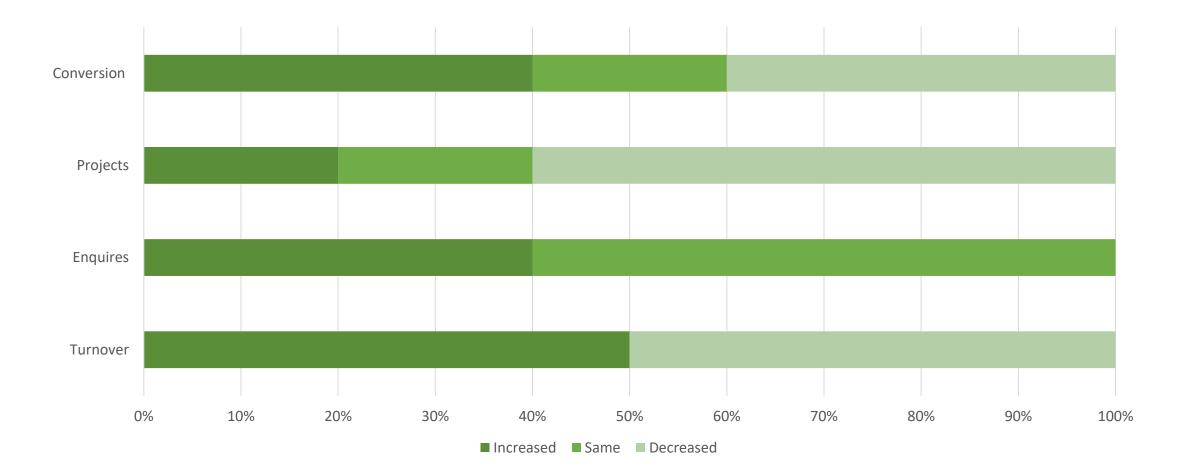


Regional statistics, December 2022

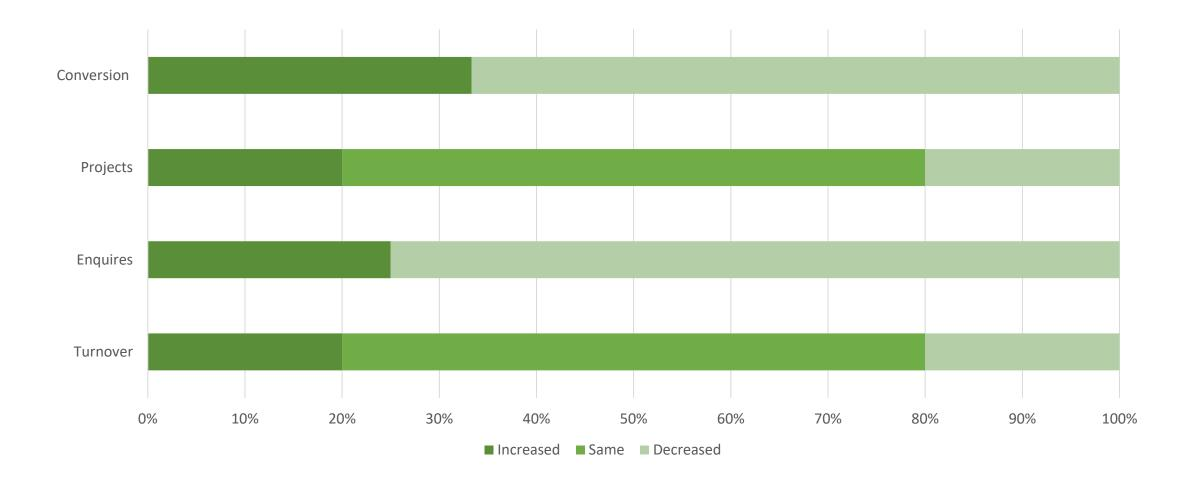
PRO LANDSCAPER

Presented by Pro Landscaper Magazine

Scotland and the North









Presented by Pro Landscaper Magazine

